

Volume 12, Issue 1 Village Creek Community Association

January 2015



Cookies with Santa

Sharon & Jerry Gabbert headed-up the "Cookies with Santa" event for fellow neighbors to enjoy! At least 175 kiddies attended (and many more adults). A wonderful time was had by all.

Thank you to each of the volunteers: Ashley Wheeler Dalora Miller Lisa Rawles Katherine Elkins Amy Martin and all the little elf helpers: Sophia Cranston Conner Elkins Paris Gabbert Rome Gabbert





IMPORTANT NUMBERS

EMERGENCY NUMBERS or 911

CenterPoint-Gas Leak	
Constables Office	281-376-3472, www.cd4.hctx.net
Klein Fire Dept	
Willowbrook Methodist	
EMERGENCY 24 HOUR I	LINE
(select 'emergency' option)	

SCHOOLS

Tomball ISD	281-357-3100, www.tomballisd.net
Willow Creek Elem (K-4).	
Northpointe Int (5-6)	
Willow Wood Jr (7-8)	
Tomball High (9-12)	
Tomball Memorial High S	chool

HOA MGMT

Preferred Management	
Patti Tine	. patti@preferredmgt.com
Fax	

Mailing: P.O. Box 690269 Houston, TX 77269 Village Creek Community Association Website: www.preferredmgt.com/villagecreek/home.asp

SERVICES

CPS713-626-570	1
CenterPoint-Gas713-659-211	1
Dead Animal Pick up713-699-111	3
Domestic Violence	0
FBI713-693-500	0
Harris County Animal Control	
Houston Chronicle	
Sweetwater Pools	
Lost Petshttp://www.preferredmgt.com/villagecreek/home.as	
Municipal District Services (24 hrs)	
Reliant-Street lights713-923-321	
www.centerpointenergy.com/outag	
Sex Offenders	
Comcast - Cable/High Speed Internet	
Republic Waste713-849-040	
Trash pickup Tues/Fri	
Recycling Fri (only newspapers/#1 & 2 plastics/aluminum cans)

Recycling Fri (only newspapers/#1 & 2 plastics/aluminum cans) Yard Storkkpuente@garygreene.com

NEWSLETTER

Editor


Gordon Watson......watson.g@sbcglobal.net (Articles must be submitted by the 5th of each monh) Publisher - Peel, Inc.......512-263-9181 Advertising.....advertising@PEELinc.com, 888-687-6444

RESIDENT BOARD MEMBERS

Tom Brogan	
Laura Domangue	
Keith Edwards	
Brady Simpson	
Website	ek



Last year, Village Creek donated over 1200 pounds of food for our local needy and homeless. THANK YOU! This year, Cub Scout Pack 1928 will once again be collecting donated canned goods in our neighborhood. Donation bags will be left on the doorknob of your home on January 24th, 2015. Please consider helping this worthwhile cause! On the morning of Saturday, January 31st, Scouts will be collecting filled bags from doorsteps. Donations will be delivered to the Food Pantry at Prince of Peace Catholic Community where they help over 1500 hungry people monthly. Questions? Contact Mike Hebert at 281-257-9579.



Landscape Corner

The Village Creek Landscape Committee

Happy New Year! Let's hope that 2015 brings health and happiness to all.

Continue with your freeze protection effort through the remainder of the winter. When the weatherman predicts a "hard freeze" (or similar), shut off and drain your backflow preventer. Water landscape plants, trees, and vegetables before the freeze. Try not to water foliage. As was previously noted, water retains heat in the soil to help prevent freezing. Cover those plants that are prone to freezing. Maintain a layer of mulch on bare areas to retain heat and moisture and to keep weeds down.

Lawns: St. Augustine grass is brown and dormant this month. No water should be necessary as long as it rains a bit. Water at least once if there is no rain. Our clay soil becomes rock hard with no moisture, so a little water should be applied to keep meandering tree roots satisfied.

Sprinkler System: This may be a good time to consider adding

sprinkler heads to the system if you have areas which have become weedy because of insufficient water.

Bare-root plant care: Keep in mind that the roots of bare-root plants MUST be kept moist at all times before and after planting.

Plant roses anytime. If planting in January, choose bare root.

Plant annual flowers such as calendula, cyclamen, dianthus, ornamental kale, and cabbage, pansies, and petunias. Plant bluebonnet transplants into garden beds.

Frozen plants: Avoid pruning frost-damaged trees and bushes until February or March.

Plant cool-season seedlings such as asparagus, broccoli, Brussels sprouts, cabbage, cauliflower, Chinese cabbage, collards, turnip greens, Irish potato, kohlrabi, leaf lettuces, onions, and Swiss chard (TGA).

(Continued on Page 4)



The Riddle of the Old Dresser Fragrance

- By Gordon R. Watson

We once passed by a used furniture store that advertised, "We buy Junk and sell Antiques." I guess that is a pretty fair description of what went on inside. Most of us, one time or another, have purchased, or been given, old furniture. As wood ages, it generally starts to have an odd fragrance which can probably best be described as, "an odd, old furniture fragrance." In a similar vein, our daughter has lived in several rentals in San Francisco, and each of them comes with a similar "old home fragrance." I am not sure how old wood needs to get before it starts smelling odd. I am guessing that it is about 50 to 75 years or so.

On a vaguely related subject, I once asked a dentist why teeth smelled like they were burning when he used a high speed drill on them. His answer was something like, "Teeth are like wood. When woods are cut, they have a certain smell. You aren't smelling burning, you are smelling the unique fragrance of teeth when they are cut." It still smells like burning teeth to me.

So, the bottom line is that old wood sort of has an odd odor. What can one do about it? My wife and I refinished some of her family's old furniture and also purchased some "sort-of-antiques" as well. None of these are very valuable to others. I don't think we will be one of those pleasantly surprised people on "Antiques Road Show," who can retire young because of the value of our old furniture, but we do want to keep the pieces in the family. Unfortunately, the fragrance of old wood was annoying and distracting. Note here that the exterior of our (refinished) furniture didn't have an odor as it was sealed with varnish or other finish. What was odorous was the interior, unfinished wood.

To solve the problem, we cleaned and sanded the unfinished wood where it mattered (such as the inside of drawers) to assure the inside of the drawers looked good. Sanding doesn't really do anything except make the wood look better, so if the wood is hidden, skip the sanding step. Then we applied a coat or two of shellac wherever wood was unfinished. Shellac, by itself, has a rather pleasant fragrance, but, even as it dried, the "old wood" fragrance was well sealed in such that, even after several years, the furniture no longer smells like a junk (pardon) I mean, antique store. I wouldn't necessarily recommend this for furniture which is an heirloom or expensive antique, but it certainly solved our problem for more ordinary "antique" furniture.

Landscape Corner (Continued from Page 3)

Sow seeds this month for beets, carrots, English peas, greens, leaf lettuces, radishes, sugar snap, snow peas, and turnips.

January is the best month for planting bare-root fruit and nut trees as well as vines. Check with your gardening store for the best varieties for this area. Keep in mind that fruits, nuts, and vines need lots of sunshine to be successful. They also like to grow in well-drained soil. If drainage is a problem, plant in a raised bed 6 inches or so.

You may have noticed that the Landscape Committee with Board approval has planted ten large Chinese Pistache trees along the walkway and pool near the Pool House. In addition, six very large Crape Myrtles have been planted along Lake Vista near Mossy Ledge. Additional planting has been proposed to the Board. The Board and Landscape Committee have solved well over 100 planter issues during the last two years in Village Creek.

If you notice any plants which are dying or in need of some sort of care, please contact Sherry Watson, Chairperson of the Landscape Committee via the management company.

Until next time, Happy Gardening

BASHANS PAINTING & HOME REPAIR

- Interior & Exterior Painting
- HardiPlank Replacement
- Sheetrock Repair
- Cabinet Painting
- Pressure Washing
- Fence Repair/Replacement
- Custom Staining
- Gutter Repair & Replacement
- Crown Molding

- Wallpaper Removal
- Wood Replacement
- Interior Carpentry
- Wallpaper Removal & Texture
- Garage Floor Epoxy
- Roofing
- Faux Painting
- NO MONEY UP FRONT 20 Years Experience · References Available Commercial/Residential - FREE ESTIMATES BashansPainting@earthlink.net - FULLY INSURPD 281-3347-6702 281-731-3383 cell

from THE FLORY TEAM

We are Your #1 Real Estate Team for 2015!

281.477.0345. The Flory Team Flory Team.com

Copyright © 2015 Peel, Inc.

SEND US YOUR

Event

Pictures!!

Do you have a picture of an event that you would like to run in this newsletter? Send it to us and we will publish it in the next issue.

Email the picture towatson.g@ sbcglobal.net. Be sure to include the text that you would like to have as the caption.

Pictures will appear in color online at www.PEELinc.com.



2

2

-Fai

it Re

290

Cy-Fair Emergency

& Imaging Center

Cy-Fair Emergency

& Imaging Center

Cy-Fair Hospital now has SEVEN locations to serve your Emergency and Urgent Care needs.

Cypress Fairbanks Medical Center Hospital now offers an online check-in service at CyFairERandUrgentCare.com for all seven locations where you can reserve your time online and comfortably wait at home. It's quick, easy and you'll be seen by a healthcare professional within 15 minutes of your scheduled time.

EMERGENCY CARE

ER 281,897.3150

10655 Steepletop Drive



- 9110 Barker Cypress at West Road (F.M. 1960 near Jones Road) 281,517,9900
- (6) 27126 Highway 290 at Mueschke Road 281.949.3800
- 7015 Barker Cypress at F.M. 529 281,949,3600
- 8470 Hwy. 6 North at West Road 281.949.3799
- 14044 Spring Cypress at Grant Road
- 281,949,3703 9138 West Road at Beltway 8
- 281.949.3737



Cy-Fair Emergency

& Imaging Center

CyFairERandUrgentCare.com

Spring Cyprest Rd

(14)

Grant Rd

444

Evores

Artical Cocitar

Hospita

Cy-Fair

Urgent

Care Canne

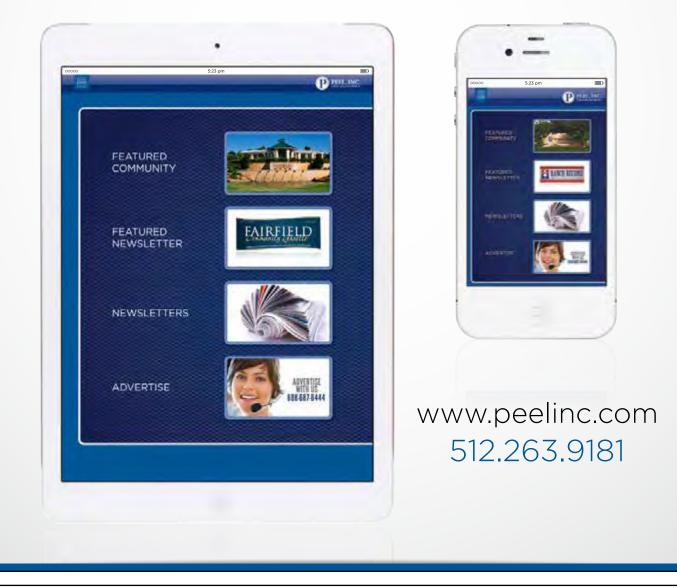
2

Your Community at Your Fingertips



Download the Peel, Inc. App Available for Your iPhone and iPad





Copyright © 2015 Peel, Inc.

Recipe of the Month

CHICKEN AND FLOUR TORTILLA DUMPLINGS



Ingredients

- 3 boneless skinless chicken breasts
- 14 ounces of aztec burrito-size flour tortillas
- 2 (10 1/2 ounce) cans cream of chicken soup
- 1/2 cup butter (not margarine)
- 1 cup milk
- Salt
- Pepper

Instructions

- Fill 4-quart pot half full with water.
- Boil chicken until tender.

• While chicken is cooking, slice tortillas with a sharp knife 5 slices across and one slice through the middle.

• Remove cooked chicken and shred with a fork or cut into cubes.

• Place chicken, cream of chicken soup, butter, salt and pepper into boiling chicken broth.

- Bring to a rolling boil.
- Drop individual tortillas into pot one piece at a time.

• Do not stir, you can pat the top of the dumplings and move them around slightly with a wooden spoon.

- Boil medium/high heat for 12 minutes.
- Remove from heat.

• Add 1 cup of milk and move the dumplings around gently to mix the milk.

From: http://www.food.com/recipe/chicken-and-flour-tortilladumplings-146579

CONSTABLE TIPS OF THE MONTH

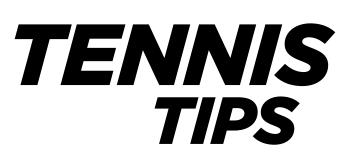
Dep. Joseph (J.T.) Cormier, 281.370.9106 (Lakewood Office)

During these times, remember to lock car doors while at the gas pumps. Go inside and pay with cash. Try to refrain from using the Pay at Pump. You can easily be distracted by things happening around you.





Attention KIDS	Send Us Yo	ur Masterpied	ce!
	below and mail the finish Peel, Inc Kids Club 308 Meadowlark St Lakeway, TX 78734-4717	ed artwork to us at:	
Be sure to include the following so can let you know! Name:	DUE: January 31st		2000 2000 2000
(first name, last initial) Age:			`
÷ (June 1	
1967 1967 1967 1967 1967 1967 1967 1967			
VY INHER			
WONDER			
			VC



By USPTA/PTR Master Professional Fernando Velasco





STEP 1

STEP 2

STEP 3

The Modern Game: "The Forehand Return Serve Drop Shot"

In previous newsletters, I offered tips on how to execute the basic strokes for players who are just beginning to play tennis or who want to resume playing.

I am now offering suggestions on how to play the "modern" game mostly geared towards players who are happy with hitting the ball over the net and controlling the point with consistency. These players may already be playing for leagues or in tournaments and are looking for more "weapons" on the court.

In this issue, I will offer instructions on how to execute "The Return Serve Drop Shot." This shot is used when an opponent is expecting a deep service return and the player "surprises" the opponent with a short angle drop shot. It can be used in both singles and doubles play.

In the illustrations, Fernando Velasco, Director of Tennis and teacher at of the Grey Rock Tennis Club, shows the proper technique to execute this stroke. Velasco is presently ranked #1 in Singles and Doubles in the USTA Men's 70 Division in Texas, and #13 in Singles and #8 and #10 in Doubles in the US.

Step 1: The Back Swing: When Fernando sees the opportunity, he makes a quick turn of his upper body and takes the racket high and back. The head of the racket is now at shoulder height, his shoulders are turned, and his eyes are focused on the incoming ball.

Step 2: The Point of Contact: The success of the drop shot is to "cup" under the ball with the strings. The grip is relaxed and ready to push the ball forward and under the ball as he makes contact with it. His left shoulder is almost opening and his weight is moving through the shot.

Step 3: The Follow Through: In order to get maximum underspin, Fernando is keeping the right hand extended as long as possible. His weight is going forward. The left hand is left leaning forward for better balance.

As the shot goes over the net, and it was successful, Fernando will run towards the net, expecting his opponent to either lift the ball short, or try to drop shot his drop shot.

Look in the next Newsletter for: "The Backhand Return Drop Shot"

Teenage Job Seekers

	Age			Pet Sitting	Phone
Allen, Whitney	•	•	•	•	281-704-9935
Benton, Emily ^R ~ .					
Chandler, Michelle ^{R/MH}	1 14	•	•	•	 281-379-2840
Cregg, Claire ^R	. 17	•	•	•	 281-290-9015
Cregg, Kerry ^R	16	•	•	•	 281-290-9015
Gray, Alexandra*+ ^R ,	~ 16	•	•	•	 832-349-5170
Lambert, Kelsey*+ ^R	~ 17	•	•		 281-370-3878
Lambert, Mallory+	~ 15	•	•	•	 281-370-3878
Manweiler, Allison	R 16	•	•	•	 281-520-0649
Manweiler, Caroline	e R 15	•	•	•	 281-520-0649
Pier, Samantha	. 15	•	•	•	 832-557-1970
Plaxco, Sarah	. 14	•			 832-477-1950
	C				

* CPR Training + First Aid Training ~ Baby-sitting Course ^R Has References MH Mother's Helper

The Village Gazette "Job Seekers" column is almost certainly out of date (particularly with ages). Please review it this month and send any changes to Gordon Watson at Watson.g@sbcglobal.net. I will update it for next month's edition. Thanks!

Attention Teenagers

The Teenage Job Seekers listing service is offered free of charge to all Village Creek teenagers seeking work. Teens who live in Village Creek should submit their information to Watson.g@sbcglobal.net by the 5th of each month for publication in the following month's issue. You must be age 13 to 19 to be on the list. Please include any certifications, training, and what type of job you would like to do. Note that there is a yard work category now. At no time will any source be allowed to use The Village Gazette's contents, or loan said contents, to others in anyway, shape or form, nor in any media, website, print, film, e-mail, electrostatic copy, fax, or etc. for the purpose of solicitation, commercial use, or any use for profit, political campaigns, or other self amplification, under penalty of law without written or expressed permission from Peel, Inc. The information in The Village Gazette is exclusively for the private use of the Village Creek HOA and Peel, Inc.

DISCLAIMER: Articles and ads in this newsletter express the opinions of their authors and do not necessarily reflect the opinions of Peel, Inc. or its employees. Peel, Inc. is not responsible for the accuracy of any facts stated in articles submitted by others. The publisher also assumes no responsibility for the advertising content with this publication. All warranties and representations made in the advertising content are solely that of the advertiser and any such claims regarding its content should be taken up with the advertiser.

* The publisher assumes no liability with regard to its advertisers for misprints or failure to place advertising in this publication except for the actual cost of such advertising.

* Although every effort is taken to avoid mistakes and/or misprints, the publisher assumes no responsibility for any errors of information or typographical mistakes, except as limited to the cost of advertising as stated above or in the case of misinformation, a printed retraction/correction.

* Under no circumstances shall the publisher be held liable for incidental or consequential damages, inconvenience, loss of business or services, or any other liabilities from failure to publish, or from failure to publish in a timely manner, except as limited to liabilities stated above.





PRSRT STD U.S. POSTAGE PAID PEEL, INC.

VC



Kara Puente Village Creek Sales Specialist

#1 Village Creek Realtor

281-610-5402 Office: 281-444-5140 kpuente@garygreene.com





60014 Better Homes and Gardens Real Estate LLC. Better Homes and Gardens® is a segutered trademark of Meredich Corporation Licensed to Better Homes and Gardens Real Estate LLC. Equal Opportunity Compary: Equal Housing Opportunity Each Frankheis is fudgenetierty Owned and Operated. If your property is currently Isted with a real estate brokes, please devegard. It is not our interfaction to solicit the devines of other wale attact brokens.

Happy New Year

There is no better time to say **"Thank You'** for your continued support and to wish you and your family a New Year filled with health, happiness and prosperity.

÷

Now is a good time to discuss your real estate needs...

2014 was the best year for real estate since 2007. Rising employment caused buyer demand to soar. Excess inventory was absorbed in the market and we experienced doubledigit declines in inventory. Most areas in Houston are now considered to be a Sellers' Market. If you have considered moving, please contact me for an update on current market values. 2015 may be your year to make a move.