

Volume 12, Issue 2 Village Creek Community Association

March 2015

# THE CASE OF THE VISUALLY INSULTING AIR CONDITIONING LINES



Being retired, I sometimes run out of things to do. I suppose that it would be more accurate to say that I run out of things to do that I WANT to do. I have noticed that our exterior air conditioning lines

(the two black, insulated copper lines from the exterior air conditioning unit to the inside air conditioning unit) had become a bit ragged. As time goes on, this insulation ages. It becomes both displeasing to the eye and probably causes a slight a/c inefficiency. Most likely, this aging is caused by ultra violet rays and, maybe, ozone in the outside air. I don't like things that look like they need fixing, so I decided to solve the problem by hiding the issue. I purchased some 6" plastic corrugated irrigation pipe from a hardware store, slit it with a box cutter (I didn't even cut myself this time), and slid it over the two lines. Like a physician, I try to "cause no harm." I was careful not to damage the lines and the control wires which usually run alongside of them. Before I did this, I made sure that the hole through the exterior wall the lines go through was filled with expandable foam to assure that critters, such as mice, cannot make their way into our home. To finish off the wall end, I built a small painted wooden box (no back and no bottom). I screwed a horizontal piece of wood to the grout area (I don't like to drill into brick). Then I screwed the box to the strip of wood.

Did you know that your hardware store has screws which will easily screw into grout with just a small pilot hole drilled with a masonry bit? One screw brand name is Spax. Another is Tapcon (the latter comes with its own masonry drill bit). If I ever want to remove this screw, I will just take it out and fill the hole with some

Quikrete Mortar Repair.

The decorative, painted, plant stem and leaves on the box is a simple little piece of art created by cutting a pattern with a razor blade into wax paper and spray painting over it.

I suspect I need to seal up the bottom end of the cover with steel wool or other material to keep wasps and mice from entering there, so I need to remember to get around to that. I don't intend to fill the bottom and top of the cover with expandable foam because a repairman may need to remove this someday, and I don't want to make his life more difficult than it already is.

### DEPUTY CORMIER'S LAW ENFORCEMENT TIP

If you have a GPS, set your HOME address to be an address NEAR you (not your actual home address). The reason is that if your car is broken into while you are away from home, this would be a hint that you are not home, and your home may be a target as well as your car.

Dep. Joseph (J.T.) Cormier Unit 84816 Harris County Constable, Pct. 4 Patrol Division - West District 281.370.9106 (Lakewood Office) 281.374.0732 (Fax) 281.376.3472 (24 Hr. Dispatch)

### **IMPORTANT NUMBERS**

EMERGENCY NUMBERS or 911 CenterPoint-Gas Leak 713-659-3552
CenterPoint-Gas Leak
Klein Fire Dept
Poison Control Center800-764-7661
Willowbrook Methodist
EMERGENCY 24 HOUR LINE281-537-0957 (select 'emergency' option)
SCHOOLS
Tomball ISD281-357-3100, www.tomballisd.net
WILLOW CIECK FIETH (N-4)
Northpointe Int (5-6)
Willow Wood Jr (/-8)
Tomball High (9-12)
Transportation
HOA MGMT
Spectrum Association Management
Janna Patrickjpatrick@spectrumam.com
Fax number
After Hours Emergency Numbers281-343-91/8
or 877-269-9092
Office Address – 16690 Park Row Houston TX 77084
Payment Address – PO Box 1118 Commerce GA 30529 (or
drop off check/money order at office address)
Village Creek Community Association Website
www.spectrumam.com (register to access)
(must have account number and valid email address to registe
call the above office number if you need assistance)
CED///CEC
<b>SERVICES</b> CPS713-626-5701
CenterPoint-Gas
Dead Animal Pick up713-699-1113
Domestic Violence 281-401-6250
FBI
FBI
Lost Pets http://www.preferredmgt.com/villagecreek/home.asp
Municipal District Services (24 hrs)
Lost Petshttp://www.preferredmgt.com/villagecreek/home.asp Municipal District Services (24 hrs)281-290-6500 Reliant–Street lights
www.centerpointenergy.com/outage
Sex Offenderswww.familywatchdog.us
Comcast - Cable/High Speed Internet
Trash pickup Tues/Fri
Trash pickup Tues/Fri Recycling Fri (only newspapers/#1 & 2 plastics/aluminum cans)
Yard Storkkpuente@garygreene.com
NEWSLETTER
Editor
Gordon Watsonwatson.g@sbcglobal.net
Gordon Watsonwatson.g@sbcglobal.net (Articles must be submitted by the 5th of each monh)
Publisher - Peel, Inc
Advertisingadvertising@PEELinc.com, 888-68/-6444
RESIDENT BOARD MEMBERS
Tom Brogan Laura Domangue
Laura Domangue Keith Edwards
Brady Simpson
Websitewww.preferredmgt.com/villagecreek

## Split Tee Scoop

Gordon R. Watson



I recently found a product which has been useful to me in adding an irrigation system to our yard. It is another PVC piping product called a "snap-on saddle." It might also be called a "split-tee." The ones I have used are both ½" and ¾". Not

all hardware stores stock them. You may need to buy them on line in some cases. Let's say you want to add a ¾" pipe to an existing ¾" pipe. Normally, you have to cut the line and put a normal ¾" x ¾" x ¾" PVC tee in. This is often nearly impossible to do because the line has to "give" a bit for you to make space to install it. A plumber might use a union to accomplish this correctly. The new "snap-on" tee allows you to apply PVC cement, snap on the fitting, drill a hole, and attach the new PVC pipe. It's that simple. I am not sure these are a suitable for anything except irrigation piping downstream of the electric irrigation valve, so do your own research if you want to add this to a pipe under significant pressure. Always follow instructions.

Cypress Symphony presents

# "The Lark Ascending"

May 9th, 2015 at The Centrum, 7:00 P.M

Bohuslav Rattay, guest conductor Kathleen Winkler, violin soloist

#### Program:

Vaughn Williams- Lark Ascending Copland- Appalachian Spring Tchaikovsky- Serenade for Strings Sedgwick- The Listening Game

cypresssymphony.org for tickets

### **BUSINESS CLASSIFIED**

Private Athletic Club in Northwest Houston (290/Mason Rd) hiring: Front Desk Supervisor, Before & After/Kids Summer Camp Licensed Child Care Counselors, Personal Trainers. Compensation based on experience & job description. Positive attitude, computer skills & customer service a must. Please forward resumes to facofficemgr@sbcglobal.net.www.joeeschapirodance.com or call 281-257-6677

## LANDSCAPE CORNER

Village Creek Landscape Committee

Hopefully, freezing weather is behind us (though always possible in March). The record low for March was 19 degrees F in 2002. I will not miss putting covers on sensitive plants. We had a freezing rain last March, 2014, so don't let your guard down just yet.

Think about planting some vegetables. Those to plant in March are beans, corn, cucumber, eggplant, kohlrabi, mustard, peppers, pumpkin, radishes, squash, and tomatoes. Want a great calendar for figuring out what vegetables to plant and when? Get it on line from Harris Country Extension at http://harris.agrilife.org/files/2011/05/ VegPlantingChart.pdf.

Bare root planting season is over, so any planting of woody plants should be from containerized plants. Among ornamental, woody plants that do really well in our area are Ligustrum, Crape Myrtles, Wax Myrtles, Pineapple Guava, Purple Sage, and Bottle Brush.

Our lawns are beginning to come alive again. Along with the grass will come some weeds. It is best to just pull these as needed. Certainly mow them if they are shading the lawn. In general, according to "Texas Gardner," don't fertilize until the grass starts growing and needs mowing. Fertilizing dormant grass will just encourage weed growth. The rule of thumb from them is, "fertilize when you have moved the grass twice." They also say to use "1/2 to 1 pound of nitrogen per 1,000 square feet," and "choose a product with a high first number, a low second number, and a moderate third number." Finally, "To know how much to apply, per 1,000 square feet of lawn, take the first number and divide it into 100. The answer will be the pound(s) of fertilizer needed to apply one pound of nitrogen per 1,000 square feet of lawn." According to Texas A&M, cool season weeds such as henbit, chickweed and clover are a serious problem in dormant St. Augustine grass. These weeds can be controlled by hormone-type herbicides in early spring.

Consider getting rid of your tree volcanoes (if you still have them). Gardeners love to pile mulch high on tree trunks, but this practice is harmful to the trees. You should be able to see the tree begin to flare out at the bottom and maybe even some horizontal root tops.

The Landscape Committee consists of volunteers, and we will not notice all of the potential landscape issues. If you notice anything out of order such as dead or dying shrubs or trees, or any landscape matter, please contact us through the new Management Company, Spectrum. All of their contact information is on the second page of the "Village Gazette."



## We solve all the pieces to the puzzle.

Call Today to Get Started On All Your Printing Needs.

1-888-687-6444 Ext. 23



## **Recipe of the Month**

### **BACON BAKLAVA**

"Sunset" Magazine's Winning Reader Recipe

This month's recipe of the month is from December's Issue of Sunset Magazine. Can you imagine a more unusual list of ingredients? We recommend that you go to their web site (http://www.myrecipes.com/recipe/bacon-baklava)to confirm the recipe. If you have a favorite recipe, please submit it to Watson.g@sbcglobal.net for possible inclusion in a future issue.



#### Ingredients

- 1 cup chopped walnut pieces
- 1 pound plus 3 oz. bacon, chopped
- 3/4 cup packed light brown sugar
- 1/2 teaspoon red chile flakes
- 1 cup butter, melted, foam skimmed
- 1 pkg. frozen filo dough (1 lb., sheets about 13 in. by 17 in.), thawed
- 1 cup (12 oz.) orange marmalade, preferably thin-cut, such as Bonne Maman
- 1/4 cup orange-flavored liqueur, such as Cointreau

#### Instructions

- Preheat oven to 350°. Roast nuts on a rimmed baking sheet until dark golden brown, 8 to 10 minutes.
- Cook bacon in a large frying pan over medium-high heat, stirring often, until crisp, 10 to 12 minutes. Transfer to paper towels and let cool. Set aside 1/4 cup.
- Mix nuts, brown sugar, chile flakes, and larger amount of bacon in a medium bowl.
- Use a pastry brush to lightly coat a 9- by 13-in. baking dish with some melted butter. Arrange a sheet of filo in

dish, crinkling so it fits. Brush with about 1 tbsp. butter. Layer 2 more sheets the same way, pressing down lightly before brushing with butter. Sprinkle 2/3 cup bacon mixture over filo.

- Repeat layers of 3 sheets of filo, butter, and bacon mixture until you use all the ingredients, ending with 4 sheets of filo. Brush any remaining butter over the top.
- Using the tip of a paring knife, cut baklava lengthwise into 1-in.-wide rows. Cut off a corner. Working from there, cut baklava crosswise on the diagonal into 1-in. rows to make diamond-shaped pieces. As you work, hold down top layer of filo with your fingers on either side of knife.
- Bake baklava until deep golden brown and flaky, about 45 minutes. In the last few minutes, heat marmalade, liqueur, and 1/4 cup water in a small saucepan, stirring, until mixture starts to boil. Pour hot mixture evenly over baklava and let cool completely. Cut into pieces and top with reserved bacon.
- Make ahead: Up to 1 day, chilled airtight.

# BASHANS PAINTING & HOME REPAIR

- Interior & Exterior Painting
- HardiPlank Replacement
- Sheetrock Repair
- Cabinet Painting
- Pressure Washing
- Fence Repair/Replacement
- Custom Staining
- Gutter Repair & Replacement
- Crown Molding

- Wallpaper Removal
- Wood Replacement
- Interior Carpentry
- Wallpaper Removal & Texture
- Garage Floor Epoxy
- Roofing
- Faux Painting

#### **NO MONEY UP FRONT**

20 Years Experience · References Available

Commercial/Residential ~ FREE ESTIMATES ~

BashansPainting@earthlink.net

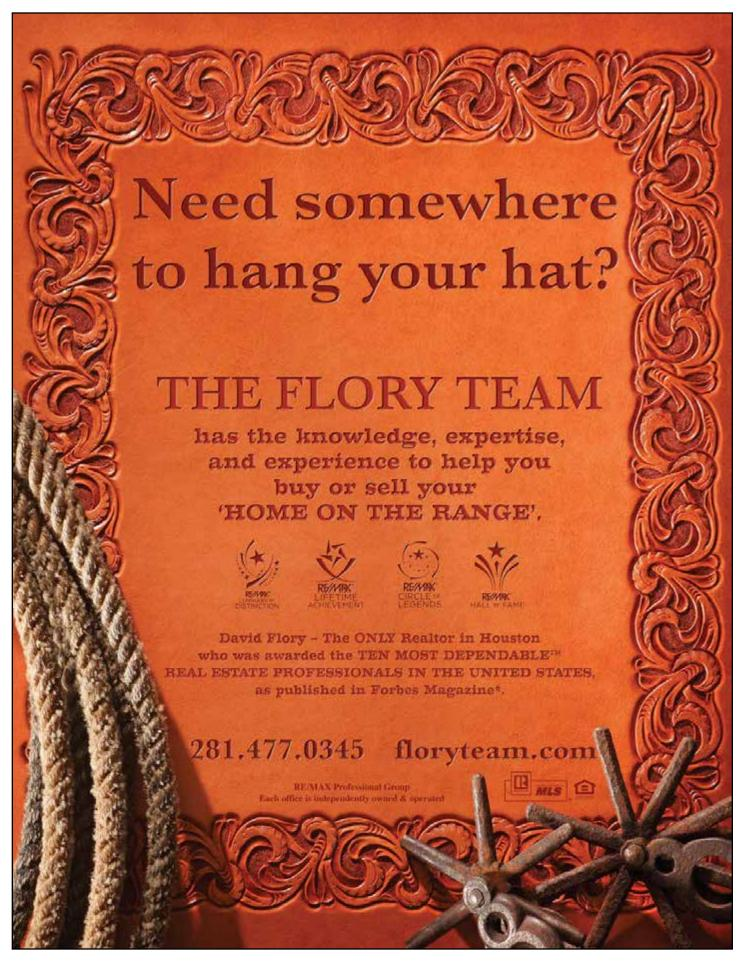
FULLY INSURED

281-347-6702

281-731-3383 cell

**HARDI**PLANK®





# Spot Light on Village Creek Volunteers

Hi. My name is Sherry Watson. I was born in Louisville, Mississippi and was raised as a U.S. Army child: living in England and several Army bases in the United States. My dad's last duty was at Fort Ord near Salinas, California where I went to Salinas High School and Hartnell College. I finished my college education at Mississippi College in Clinton, Mississippi. My husband and I met and married in Salinas. We have two children. I taught all grade levels up to 5th grade in several towns in California and retired as a school librarian after teaching 39 years.

We moved to Village Creek about five years ago after our grandson was born. Our daughter-in-law asked us to look at our current home. We fell in love with it and Village Creek.

About four years ago, I began going to Board meetings. The Board had just formed a Landscape Committee to take care of the landscaping which had been hard hit by the drought and age over



the first ten or more years. I volunteered to be Chairperson of the Committee. The Committee did a study of the approximately 110 landscape beds in our community, took pictures, and wrote a 110 page study with solutions. The Board liked it, and we began working with Earthcare to implement the improvements. I am proud of what we have accomplished, but fully understand that much more needs to be done. Future focus will be on finishing the entrance near Spring Cypress Road, making even more improvements on Lake Vista near Northpointe, adding trees everywhere, and assuring the improvements we have made are maintained and remain beautiful. I am happy that

I can share my love of growing beautiful plants with the residents of Village Creek. If we all work together, I know that we can keep "Village Creek beautiful."


I currently volunteer in my grandson's classroom as a helper. In addition, I have been volunteering in the school library for three years.




MAKOplasty® partial knee resurfacing is a minimally invasive procedure for knee osteoarthritis powered by highly advanced, surgeon-controlled robotic arm technology—saving as much of your original knee as possible.

#### **BENEFITS MAY INCLUDE:**

- Rapid recovery and quicker return to an active lifestyle
- Most go home the same day
- More natural feeling knee
- Smaller incision
- Less scarring





For more information or to attend a free seminar, call 281.377.6250


10655 Steepletop Drive Houston, Texas 77065

# Your Community at Your Fingertips



Download the Peel, Inc. App Available for Your iPhone and iPad







www.peelinc.com 512.263.9181

# KIWANIS CLUB OF CY-FAIR HOUSTON

Kiwanis wants YOU! Start the New Year by joining with the Cy-Fair Kiwanis Club in giving service to others. We work with Key Clubs, Builders Clubs, and Boy and Girl Scout troops to build leadership and orientation toward service to others, and with community based organizations that provide goods and services to the needy in our community and our world. Visit the Cy-Fair Kiwanis Club and learn about the projects in which its members participate to enrich and improve life for citizens worldwide. Internationally, both Kiwanis and Key Club are participating in the ELIMINATE PROJECT aimed at the eradication of maternal/neonatal tetanus.

Businesses of the community are encouraged to support a representative for membership in Kiwanis. We welcome business and organization representatives as well as individual memberships.

Regular meetings of the club will occur on February 3, 10, and 17 at the Hearthstone Country Club at 12:15 p.m. We invite you to be our guest for lunch and fellowship and for informative programs. For more information, call John Carroll at 281-463-0373, George Crowl at 832-467-1998 or Peggy Presnell at 281-304-7127.

We welcome your visit at our Club meeting and your consideration of membership in our service organization. Join Now.

## Northwest Houston Business & Professional Women

You are invited to a networking event. The HIP (healthy, inspiring and powerful) women of Northwest Houston Business & Professional Women (BPW) invite you to join us on Thursday, March 19, 11 AM – 1 PM at Northgate Country Club, 17110 Northgate Forest Drive, Houston, TX 77068. Networking starts at 11 AM, followed by lunch at 11:30, an inspirational message from outgoing President, Karen Monroe and introduction of the 2015 Board. Register by Tuesday, March 17 at www.nwhoustonbpw@yahoo.com. We welcome your visit and hope you will consider joining this organization to learn how to grow your business through networking.



### CYPRESS-TOMBALL DEMOCRATS MARCH MEETING

The next Cypress-Tomball Democrats monthly meeting will be on Tuesday, March 17, 2015. It will be held at Rudy's Grill & Cantina, 11760 Grant Rd., Cypress, TX 77429, from 6:30 to 8:00 p.m. Members are asked to bring four dozen filled plastic eggs for the annual Community Easter Egg Hunt to be held on March 28.

All are welcome to attend the meeting and to join this growing club, which meets on the third Tuesday of every month. The meetings are open to all, and always feature great fellowship and informative guest speakers. For more information, visit the website at www.cytomdems.com; contact Glenn Etienne at cytomdems@yahoo.com; or "Like" the club on Facebook.



## We make your home 5Park/e!



GENERAL DUSTING . SWEEPING . VACUUMING APARTMENT CLEANING . OFFICE CLEANING DEEP CLEANING

MOVE-IN & MOVE-OUT CLEANING

WEEKLY . BI-WEEKLY . MONTHLY
TRUSTED . DEPENDABLE . SATISFACTION GUARANTEED

LAURA ESPINO
prettycleanmaidstx@gmail.com

713-557-9112

COMERCIAL & RESIDENTIAL

We also provide cleaning tips for all purposes CALL FOR YOUR FREE ESTIMATE

#### SIERRA CONSTRUCTION

Handyman Quality & Services



- Carpentry
- Paint |
- Siding
- Roof
- Formica
- Tile
- Sheetrock
- Electric
- ric
- Plumbing

- Trim, Cabinets, Crown Molding
- Interior & Exterior
- Hardy Plank
- Shingles & Metal Roofs
- Counter Tops, Back Splash
- Floors, Counter, Showers
- New Crack & Leak Repairs
- Install Fans, Lights, Switches & Plugs
- Install & New

**NOEL SIERRA** 

**FREE ESTIMATES!** 

**Serving Cypress & Houston Area** 

noelsierrarod@gmail.com • 713.983.6488

### LAWN SERVICES

. Mowing, Blowing, Edging & Trimming

### LANDSCAPING

- Trees, Shrubs & Bushes
- · Mulch & Fertilizing
- Stone patios
- Sod installation & removal

### OTHER SERVICES

- Sprinler system
- Lawn peration & dethatching
- Christmas lights installation
- . Power washing of deck, driveway & patio



Lawnservices & Landscaping

FORDETAILS & ESTIMATES CALL 332.488.5831 & 713.557.9112

FOR MORE INFORMATION VISIT US
www.designyardlawnservices.com



COMERCIAL & RESIDENTIAL

SATISFACTION GUARANTEED

Call US Today

## MIDDLE SCHOOL AND HIGH SCHOOL REGISTRATION FOR TRACK TEAM

Middle School and High School Registration for Track Team The Northwest Flyers Track Club will host two orientation/registration sessions for all middle and high school athletes and their parents interested in joining for the 2015 season. The events will be held on Saturday, March 28th at 11:00 a.m., and Tuesday, May 5th at 7:00 p.m., at Valley Ranch Grill & Barbeque, 22548 S.H. 249 @ Spring Cypress, Houston.

The Northwest Flyers is a youth (ages 6-18) track organization, affiliated with USA Track & Field. The club provides a full program of "track" events such as sprints, hurdles, middle distance, distance and relays, and "field" events such as long jump, triple jump, high jump, pole vault, discus, shot put and javelin. It is an excellent "off-season" program for young athletes who currently compete on their middle school or high school track teams.

The club was founded 28 years ago by local Olympic gold medalist Fred Newhouse to foster the development of youth track & field in the northwest Houston area. Last year, the Northwest Flyers sent 87 young athletes to compete at U.S. Junior Olympics National Championships in Myrtle Beach, South Carolina and Humble, Texas.

Visit the team website at http://www.northwestflyers. org for registration forms and information prior to the session, or contact Linette Roach at (281) 587-8442, or linette.roach@sbcglobal.net.



#### **Teenage Job Seekers**

Age         Sitting         Sitting         Work         Phone           Allen, Whitney
Benton, Emily
Cregg, Claire R       17       •       281-290-9015         Cregg, Kerry R       16       •       •       281-290-9015         Gray, Alexandra***R*16       •       •       832-349-5170         Lambert, Kelsey**R*17       •       281-370-3878         Lambert, Mallory**R*15       •       281-370-3878
Cregg, Kerry R       16       •
Gray, Alexandra*+R~16 •
Lambert, Kelsey*+R~17 •
Lambert, Mallory+R~15 • 281-370-3878
·
M
Manweiler, Allison <b>R</b> 16 • •
Manweiler, Caroline <sup>R</sup> 15•
Pier, Samantha 15 • 832-557-1970
Plaxco, Sarah*~+R. 14 •

\* CPR Training + First Aid Training ~ Baby-sitting Course R Has References MH Mother's Helper


\*\*\*The Village Gazette "Job Seekers" column is almost certainly out of date (particularly with ages). Please review it this month and send any changes to Gordon Watson at Watson.g@sbcglobal.net. I will update it for next month's edition. Thanks!\*\*\*

Attention Teenagers
The Teenage Job Seekers listing service is offered free of charge to all Village Creek teenagers seeking work. Teens who live in Village Creek should submit their information to Watson.g@sbcglobal.net by the 5th of each month for publication in the following month's issue. You must be age 13 to 19 to be on the list. Please include any certifications, training, and what type of job you would like to do. Note that there is a yard work category now.

At no time will any source be allowed to use The Village Gazette's contents, or loan said contents, to others in anyway, shape or form, nor in any media, website, print, film, e-mail, electrostatic copy, fax, or etc. for the purpose of solicitation, commercial use, or any use for profit, political campaigns, or other self amplification, under penalty of law without written or expressed permission from Peel, Inc. The information in The Village Gazette is exclusively for the private use of the Village Creek HOA and Peel, Inc.

DISCLAIMER: Articles and ads in this newsletter express the opinions of their authors and do not necessarily reflect the opinions of Peel, Inc. or its employees. Peel, Inc. is not responsible for the accuracy of any facts stated in articles submitted by others. The publisher also assumes no responsibility for the advertising content with this publication. All warranties and representations made in the advertising content are solely that of the advertiser and any such claims regarding its content should be taken up with the advertiser.

- \* The publisher assumes no liability with regard to its advertisers for misprints or failure to place advertising in this publication except for the actual cost of such advertising.
- \* Although every effort is taken to avoid mistakes and/or misprints, the publisher assumes no responsibility for any errors of information or typographical mistakes, except as limited to the cost of advertising as stated above or in the case of misinformation, a printed retraction/correction.
- \* Under no circumstances shall the publisher be held liable for incidental or consequential damages, inconvenience, loss of business or services, or any other liabilities from failure to publish, or from failure to publish in a timely manner, except as limited to liabilities stated above.







### Become a High Profit Home Seller!

"Getting your property under contract in this market is amateur easy. Getting your property SOLD for the highest possible price is the pro's challenge. Why leave money on the table? Why lose out on maximizing your hard earned equity?"

"Thankfully, you don't have to. Choose a pro real estate agent backed by a savvy **Upgraded Marketing Plan** that can net you thousands of dollars more at the closing table. *Choose me!*"





### Kara Puente

Village Creek Sales Specialist #1 Village Creek Realtor

281-610-5402 Office: 281-444-5140 kpuente@garygreene.com Buying, selling or relocating, please remember me for all your real estate needs.



G0015 Better Homes and Gardens Real Estate LLC. Better Homes and Gardens® is a registered taidemank of Meredin Corporation licensed to Detert Homes and Gardens Real Estate LLC. Equal Opportunity Company Equal Housing Opportunity. Each Franchise is independently Owned and Operated. If your property is currently listed with a real estate broke, please disregard. It is not our intention to solicit the offenings of other real estate brokes.