

June 2015

Official Publication of the Normandy Forest Homeowners Association

Volume 4, Issue 6

CONGRATULATIONS GRADUATING CLASS OF 2015



Scientists Seek Public's Help

The Texas Parks and Wildlife Department biologists are asking the help of Texas citizens in answering the question, "Where have all the Monarch Butterflies gone?"

Biologists have recently launched a project via iNaturalist.org to explore Texas milkweed to determine where it is, and how much is out there and are the Monarch Butterflies using it. The project developed as a result of concerns from the Midwestern United States that herbicide-resistant crops are resulting in increased use of herbicide to control weeds and a resulting loss of milkweed in that region. The loss of milkweed is significant since it is the only plant monarch caterpillars can eat.

Through this project, the Wildlife Diversity Program hopes to produce a map showing where milkweed is found in Texas, what species of milkweed people are finding, whether it is natural or cultivated, and whether monarchs are using it.

iNaturalist.org/Projects/Texas-Milkweeds-And-Monarchs



Copyright © 2015 Peel, Inc. Normandy Forest - June 2015

NORMANDY FOREST COMMITTEES

THE ARCHITECTURAL COMMITTEE

Danny Rodriguez	281-528-6640
Mark Lawson	281-651-8034

The Association has an active Architectural Control Committee that approves or denies all construction and any improvements. You may request an ACC form by contacting Chaparral Management 281-537-0957 or the association website. Please keep in mind that the Association has thirty days (30 days) to approve or disapprove any ACC and verbal approvals or disapprovals are not given.

SECURITY COMMITTEE

In the event of an emergency please call "911" or for Precinct 4 please program your cell phone with the number below.

Precinct 4	281-376-3472
Paul Diaz	281-651-8606

ACTIVITIES COMMITTEE

Michelle Tsatsaronis	. michelletsatsaronis@gmail.com	
	281-907-2276	

POOL MAINTENANCE & LIFEGUARDS

CLUBHOUSE RENTALS

Chaparral Management / Valerie Overbeck.......281-537-0957

MAINTENANCE COMMITTEE

POOLTAG COMMITTEE

BLOCK CAPTAIN COORDINATOR



IMPORTANT CONTACTS

BOARD OF DIRECTORS

Paul Diaz President	281-687-2045
John Nemec Vice President	281-651-8606
Judy Doll Secretary	281-528-9110
George Tsatsaronis Treasurer	281-323-9900
Tim Benjamin Director at Large	281-704-3570

BALLPARK RESERVATIONS

John Nemec | Coordinator 281-651-8606

COMMUNITY SERVICES

Gas Centerpoint Energy	713-659-2111
Electric Reliant Energy	713-207-7777
Phone AT&T	www.att.com
Sewer Harris County MUD #28	281-353-9809
Trash Republic Waste	281-446-2030
Fire Department Spring VFD	281-355-1266
County Commissioner Jack Cagle	713-755-6444

MANAGEMENT COMPANY

Chaparral Management Company, AAMC 6630 Cypresswood Suite 100 | Spring, Texas 77379 281-537-0957 phone | 281-537-0312 fax Valerie Overbeck | Association Manager voverbeck@chaparralmanagement.com

OFFICE HOURS

9am to 5pm | closed for lunch 12:30 to 1:15 pm

NEWSLETTER INFO

EDITOR

Judy Dolltxcardlady@sbcglobal.net **PUBLISHER**Peel, Inc.www.PEELinc.com, 512-263-9181

Peel, Inc.www.PEELinc.com, 512-263-9181 Advertising......advertising@PEELinc.com

ADVERTISING

Please support the advertisers that make the Normandy Forest Newsletter possible. If you would like to support the newsletter by advertising, please contact our sales office at 512-263-9181 or <u>advertising@PEELinc.com</u>. The advertising deadline is the 8th of the month prior to the issue.

Be A Good Neighbon

- If you notice newspapers piling up on the sidewalk, please toss them into the trash
- Lend a helping hand to your neighbor with repairs or chores
- · Keep dogs & cats on a leash at all times
- · Always clean up after your dog or cat
- Fill any low spots on your property where water sits to prevent mosquitoes





Michael & Anita Jones

Jose & Mirna Cruz

David & Claudia Rodriguez

Tusar J. Patel



A very big "thank you" to our HOA President, Paul Diaz, for dismantling the old, rusty play equipment in the park. Paul saved homeowners \$3,000 by doing this work and we were able to put this money toward a shade over the new playground. We appreciate all you do, Paul!

Ball Field Rules

Coaches are asked to share both the ball field and calendar. If a certain week is completely filled up and a team has more than one day reserved, they may be asked to forfeit one day in order to allow another team (not already using the field that week) field usage. It is recommended all coaches bring a copy of their calendar reservation to the ball field to help resolve any scheduling conflict.

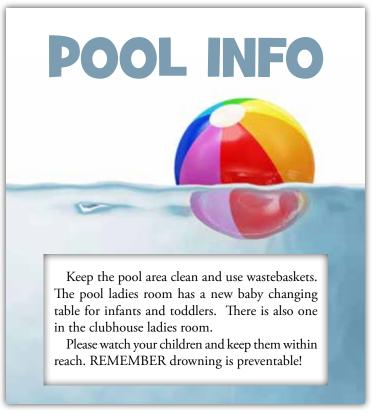
RULES:

- 1. The park, including the ball field, closes at 10:00pm. Violators will be reported to the Constable's office.
- 2. Only teams that have residents as the coach or player on the team may use the park.
 - 3. Noise must be kept at a minimum.
 - 4. Respect the property and privacy of all nearby residents.
- 5. No climbing over fences or entering resident's property to retrieve balls or other equipment. You must attain the homeowner's permission to enter any property.
 - 6. No banging on the fences surrounding the park.
- 7. Any damage to surrounding homes or their property is the sole responsibility of the team and their coach.
- 8. Any infraction of these rules will result in the loss of ball field privileges for your team.

Copyright © 2015 Peel, Inc.

Normandy Forest - June 2015 3

NORMANDY FOREST









Avoid the storm chaser roofing scam. Don't let hail damage hurt your wallet and property value. Red flags homeowners should watch out for when selecting a contractor to fix storm damage:

- The disappearing deductible
- Mysterious door to door salesman
- · Fluctuating bid
- High pressure tactics

First steps after the storm

- Call your insurance agent
- Ask agent about process
- Wait to get estimates until after your adjuster has examined your roof

Selecting contractors

- Stay calm
- Be proactive selecting a company
- Avoid door to door solicitors
- Do your research check with BBB, Angie's List or similar
- Don't sign any document until you're sure you've selected the contractor you want
- Find a local reputable company
- Make sure it is in writing
- Verify bonding and insurance
- Check the company's referrals from neighbors and others you trust
- Avoid quick fixes and low prices
- Avoid contractors willing to "Save your deductible" which is unlawful
- Written manufacture warranties
- Protect your home and investment. Hire a local, well rated contractor.

Will We Erect A Brick Wall **Around Normandy Forest?**

The Facts About Why It's Up To You
Submitted By Richard C. Doll

For months there have been rumors that the MUD District would erect, a wall similar to the one at the Sanctuary Subdivision on Spring Cypress, around Normandy Forest. I wanted to present to you the facts, rather than let rumors fester.

Since August of last year, the MUD Board has been considering various projects meant to re-invest in the community. In 2016, our sub division will be 20 years old. The history of subdivisions in the area is that they peak in value at 20 years, and after that start to fall apart and lose value. The original residents sell their homes, new people move in, and gradually the resale price goes down. I think our subdivision is different than others because most of us like living here, and simply don't want to move. We don't want to buy the same house with a bigger mortgage, higher taxes, and still have to go through the expense of landscaping again and buying blinds ...again, besides being plagued with two years of emptying boxes.

Board believes, if we reinvest in our community and put a new face on it, we can change the pattern and insure we have increasing property value and still maintain the quality of life, we have managed to build together.

In the eight months the Board discussed the best way to make this happen. Two major projects have survived the cut. One is the Wall around the subdivision, and the other is developing some land near the detention pond into a Park. Both of these projects are expensive \$1M each. We simply don't have the available cash to do either without issuing a Park and Recreation Bond to pay for it.

The facts are:

- Over the last two years, the district has refinanced our existing Bonds, resulting in over a \$55,000 annual savings.
- That savings can pay for a new \$1M bond without increasing our current tax rate in any way.
- To build the Wall or the Park, will cost \$1.0M

To issue a Park and Recreation Bond, the residents will have to vote in the November 3, 2015 elections and give the MUD the authority to issue the bond.

As President of the MUD Board, I have proposed that we have a Town Hall Meeting for all residents in July or early August. At the Meeting, we will fully explain the plans, cost, the expense impact on taxes, the expected increased value of your home... as well as... hear feed back and input from you.

You will hear more about this over the coming weeks and months. When we schedule the Town Hall Meeting, I urge everyone to come out to get all the facts, have your opinion expressed, and hopefully make up your mind about our future.

NORMANDY FOREST

NOT AVAILABLE ONLINE

At no time will any source be allowed to use the Normandy Forest's contents, or loan said contents, to others in anyway, shape or form, nor in any media, website, print, film, e-mail, electrostatic copy, fax, or etc. for the purpose of solicitation, commercial use, or any use for profit, political campaigns, or other self amplification, under penalty of law without written or expressed permission from Peel, Inc. The information in the Normandy Forest is exclusively for the private use of the Normandy Forest HOA and Peel, Inc.

DISCLAIMER: Articles and ads in this newsletter express the opinions of their authors and do not necessarily reflect the opinions of Peel, Inc. or its employees. Peel, Inc. is not responsible for the accuracy of any facts stated in articles submitted by others. The publisher also assumes no responsibility for the advertising content with this publication. All warranties and representations made in the advertising content are solely that of the advertiser and any such claims regarding its content should be taken up with the advertiser.

- * The publisher assumes no liability with regard to its advertisers for misprints or failure to place advertising in this publication except for the actual cost of such advertising.
- * Although every effort is taken to avoid mistakes and/or misprints, the publisher assumes no responsibility for any errors of information or typographical mistakes, except as limited to the cost of advertising as stated above or in the case of misinformation, a printed retraction/correction.
- * Under no circumstances shall the publisher be held liable for incidental or consequential damages, inconvenience, loss of business or services, or any other liabilities from failure to publish, or from failure to publish in a timely manner, except as limited to liabilities stated above.

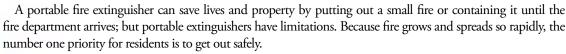


RESIDENT NEWS

If you have something interesting, constructive, or just want to share some news with your Normandy Forest neighbors; email a short note to **txcardlady@sbcglobal.net** with the subject line, Resident News and we will try to print it in the next newsletter.



Portable Fire Extinguishers



Use a portable fire extinguisher when the fire is confined to a small area, such as a wastebasket, and is not growing; everyone has exited the building; the fire department has been called or is being called; and the room is not filled with smoke.

To operate a fire extinguisher, remember the word PASS:

- PULL the pin. Hold the extinguisher with the nozzle pointing away from you, and release the locking mechanism.
- **AIM** low. Point the extinguisher at the base of the fire.
- **SQUEEZE** the lever slowly and evenly.
- **SWEEP** the nozzle from side-to-side.

For the home, select a multi-purpose extinguisher (can be used on all types of home fires) that is large enough to put out a small fire, but not so heavy as to be difficult to handle.

Choose a fire extinguisher that carries the label of an independent testing laboratory.

Read the instructions that come with the fire extinguisher and become familiar with its parts and operation before a fire breaks out.

Install fire extinguishers close to an exit and keep your back to a clear exit when you use the device so you can make an easy escape if the fire cannot be controlled. If the room fills with smoke, leave immediately.

Know when to go. Fire extinguishers are one element of a fire response plan, but the primary element is safe escape. Every household should have a home fire escape plan and working smoke alarms.



Copyright © 2015 Peel, Inc.

Normandy Forest - June 2015 7



NMF



WATCH & KEEP KIDS IN ARM'S REACH



www.colinshope.org



THESE TIPS CAN SAVE LIVES





TO SWIM









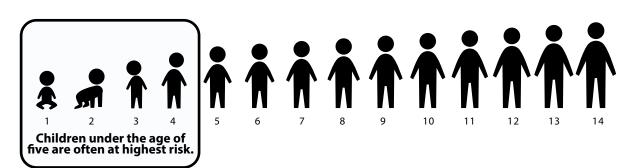






LEARN MORE: www.colinshope.org/RESOURCES

DROWNING IS THE NUMBER ONE CAUSE OF ACCIDENTAL DEATH FOR CHILDREN UNDER FIVE, AND A LEADING CAUSE FOR CHILDREN AGES 1 - 14.



13 Texas children have already lost their lives to drowning in 2015

DROWNING IS PREVENTABLE