

### Baby Squirrel Season: What You Need to Know

By Cheryl Conley, TWRC Wildlife Center



And so it begins. Baby season 2020 and it all begins with baby squirrels. There are a number of reasons why baby squirrels get separated from mom. Homeowners cut down trees that have nests, high winds can blow nests down or can knock babies out of the nest or sometimes they just fall out. Whatever the reason, you can help.

The first thing you want to do is make sure the baby is safe and warm. Put

it in a box or other small container with a soft towel or t-shirt. You can microwave a sock filled with rice for one minute and place it in the box with the baby or set 1/2 of the box on top of a heating pad set to low. DO NOT TRY TO FEED IT. If you do not see any blood on the baby and there are no ants crawling on it, you can try to reunite it with mom. A squirrel's real mom is the best mom.

- 1. Place the box with the baby squirrel in it near where you found the baby. You can also attach string or twine to the box and securely hang it from a low branch. Just remember to keep an eye on it from a distance so it's safe from dogs, cats and other predators.
- 2. Getting the baby to call for its mom can help. Sometimes gently picking up the baby will cause it to call her. You can also try holding one foot and applying gentle pressure. DO NOT SQUEEZE HARD. This is a tiny, fragile baby.

- 3. If it's raining lightly, cover half the box and put the baby on the dry half. If it's pouring, keep the baby inside until the rain lets up. Remember to KEEP IT WARM.
- 4. Be patient. It can take up to four hours for mom to come and get her little one. If she doesn't, you'll need the help of a rehabilitator. Bring the baby to us. If it's after hours, keep the baby in a quiet, dark room and keep it warm until we open. Do not attempt to feed it.

If you notice injuries, keep the baby safe and warm in a dark room until you can get it to us. Do not handle it.



Copyright © 2020 Peel, Inc. Tarrytown - March 2020 1

### **IMPORTANT NUMBERS**

EMERGENCY NUMBERS	
EMERGENCY	911
Fire	
Ambulance	
Police Department	
Sheriff – Non-Emergency	512-974-0845
Animal Services Office	211
Allimai Scrvices Office	
SCHOOLS	
Austin ISD	
Casis Elementary School	
O. Henry Middle School	
Austin High School	512-414-2505
UTILITIES	512 (0/ 0/00
City of Austin	512-494-9400
Texas Gas Service	1 000 700 2//2
Custom Service	
Emergencies	512-370-8609
Call Before You Dig	512-472-2822
Grande Communications	512-220-4600
AT&T	
New Service	
Repair	1-800-246-8464
Billing	1-800-858-7928
Time Warner Cable	
Customer Service	
Repairs	512-485-5080
Austin/Travis County Hazardous Waste	512-974-4343
OTHER NUMBERS	
Ausitn City Hall	512-974-7849
Ausitn City Manager	512 974 2200
Austin Police Dept (Non Emergency)	512 07/ 5000
Austin Fire Dept (Non Emergency)	512 074 0120
Austin Parks and Recreation Dept	512 074 6700
Austin Resources Recoovery	
Austin Transportation Dept	512-9/4-1150
Municipal Court	
Post Office	
City of Austinww	ww.AustinTexas.gov
NEWSLETTER PUBLISHER	
Peel, Inc.	512-263-9181
Editortarry	town@peelinc.com
Advertisingadver	tising@neelinc.com
Advertisingadver	using@pecime.com

# STEVE'S PLUMBING REPAIR Master License; M-39722 • Water Pressure Problems • Sewer & Drain Service • Fiber Optic Drain Line Inspections • Free Estimates • Satisfaction Guaranteed Steve Brougher 512.276.7476

#### **Indianmeal Moths**



Probably the most encountered pantry pest by homeowners is the Indianmeal moth. These moths can be found in pet food, birdseed, cereals, dried fruit, nuts, powdered milk, candy, and more. Food can become infested while in fields, warehouses, or stores and

then brought into the home with infested products.

Indianmeal moth adults are small with grayish wings tipped in copper. Larvae are creamy-yellow to yellowish-green to pinkish in color with a dark brown head. Larvae tend to feed on the top of infested items and may produce silk that binds the food together. When larvae are preparing to pupate, they leave the item where they were feeding and crawl to corners or edges of walls, shelves, containers, or other items to spin a silken cocoon.

To eliminate a pantry pest problem, the first step is to locate and remove all infested items. Begin with oldest food items, usually in the back of the pantry, and inspect everything, including unopened food items since these may also be a source. When you find an infested item, do not stop your inspection, multiple items can be infested. Not all pantry pest infestations come from the pantry. Check rooms for items such as dried, decorative peppers, dried flowers, potpourri, natural supplements, make-up, or rice heating packs.

Infested items can be thrown away or treated with heat or cold. If you don't want to throw away food, either place infested food in a ziptop plastic bag and place it in the freezer for about 5-7 days or spread infested food in a thin layer on a baking sheet and bake at 250 degrees for 4-6 hours to kill any insects. Once all insects are dead, you can sift the food or pick out the insects. Another option would be to leave the insects in the food and get a little more protein with your meal!

For more information or help with identification, contact Wizzie Brown, Texas AgriLife Extension Service Program Specialist at 512.854.9600. Check out my blog at www.urbanipm.blogspot.com

This work is supported by Crops Protection and Pest Management Competitive Grants Program [grant no. 2017-70006-27188 /project accession no. 1013905] from the USDA National Institute of Food and Agriculture.

The information given herein is for educational purposes only. Reference to commercial products or trade names is made with the understanding that no discrimination is intended and no endorsement by Texas A&M AgriLife Extension Service or the Texas A&M AgriLife Research is implied.

The Texas A&M AgriLife Extension Service provides equal access in its programs, activities, education and employment, without regard to race, color, sex, religion, national origin, disability, age, genetic information, veteran status, sexual orientation or gender identity.

### **Host Families Needed**

#### A Cultural Experience

Want to bring a little culture into your life and the lives of your children? Why not try hosting a high school foreign exchange student? It's a great way to learn about a new culture all from the comfort of your home.

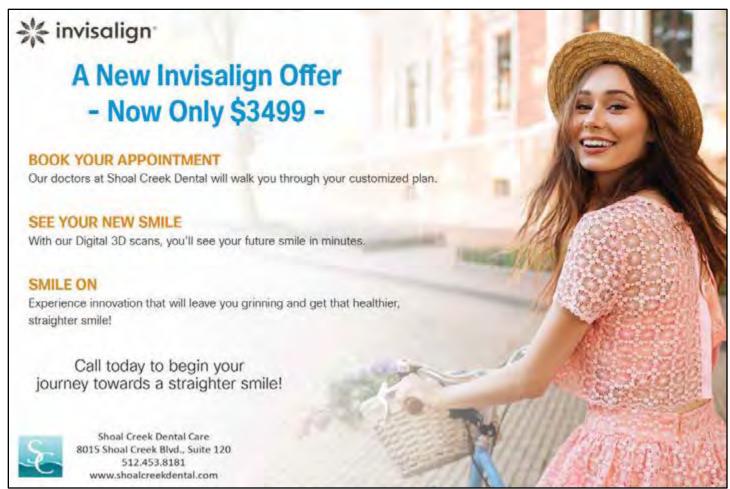
STS Foundation is currently looking for host families for the 2020/2021 school year. Hosting is such a rewarding experience and it benefits all of those involved.

STS Foundation accepts all types of host families – from single parents, newly marrieds, empty nesters and same sex couples. In order to host, you would need to meet the following qualifications:

- Host must be 25 years or older
- Pass a background check
- Provide food for 3 meals daily
- Ensure reliable transportation to and from school (bus is ok)
- A bed for your student
- A safe and loving home

STS Foundation is a 501(c)(3) organization that places foreign exchange students with American host families. For more information about hosting, please contact me at 832-455-7881 PM me or email at vicki.stsfoundation@yahoo.com.





### TARRYTOWN

The Tarrytown Newsletter is a private publication published by Peel, Inc. It is not sanctioned by any homeowners association or organization, nor is it subject to the approval of any homeowners association or organization, nor is it intended, nor implied to replace any publication that may be published by or on behalf of any homeowners association or organization. At no time will any source be allowed to use the Tarrytown Newsletter's contents, or loan said contents, to others in anyway, shape or form, nor in any media, website, print, film, e-mail, electrostatic copy, fax, or etc. for the purpose of solicitation, commercial use, or any use for profit, political campaigns, or other self amplification, under penalty of law without written or expressed permission from Peel, Inc. The information in the newsletter is exclusively for the private use of Peel, Inc.

DISCLAIMER: Articles and ads in this newsletter express the opinions of their authors and do not necessarily reflect the opinions of Peel, Inc. or its employees. Peel, Inc. is not responsible for the accuracy of any facts stated in articles submitted by others. The publisher also assumes no responsibility for the advertising content with this publication. All warranties and representations made in the advertising content are solely that of the advertiser and any such claims regarding its content should be taken up with the advertiser.

- \* The publisher assumes no liability with regard to its advertisers for misprints or failure to place advertising in this publication except for the actual cost of such advertising.
- \* Although every effort is taken to avoid mistakes and/or misprints, the publisher assumes no responsibility for any errors of information or typographical mistakes, except as limited to the cost of advertising as stated above or in the case of misinformation, a printed retraction/correction.
- \* Under no circumstances shall the publisher be held liable for incidental or consequential damages, inconvenience, loss of business or services, or any other liabilities from failure to publish, or from failure to publish in a timely manner, except as limited to liabilities stated above.

# ADVERTISE HERE 512.263.9181 | INFO@PEELING.COM

### **Tropical Fruit Salad with Coconut Crunch**

1 large egg white

2 tablespoons clover or orange-blossom honey

1/2 teaspoon pure vanilla paste or extract

1 teaspoon grated Meyer-lemon zest, plus 2 tablespoons fresh juice

1 tablespoon poppy seeds Pinch of kosher salt

2/3 cup unsweetened shredded coconut


1 quart strawberries, halved lengthwise if large

2 mangoes, peeled, pitted, and cut lengthwise into 1-inch thick pieces 1 small papaya, peeled, halved, seeded, and cut lengthwise into 1-inch-thick pieces

1 small pineapple, peeled, cored, and cut into 1-inch-thick

Directions: Preheat oven to 325 degrees. Whisk egg white with honey, vanilla, lemon zest and juice, poppy seeds, and salt until foamy and thoroughly combined. Stir in coconut to evenly coat; spread on a rimmed baking sheet in a thin layer. Bake, stirring a few times, until golden in places, 22 to 25 minutes.

Let cool completely (mixture will crisp as it cools). Rub between your fingers, breaking up any clumps, until crumbled. Arrange fruits on a platter; sprinkle with coconut crunch to serve. Fruits can be loosely covered with plastic, without coconut crunch, and refrigerated up to 8 hours. Coconut crunch can be stored in an airtight container at room temperature up to 1 week.







IN PARTNERSHIP



It's Hard To Stop A Trane.



GOOD

### **XR16**

Energy Star

- Single Stage AC
- Wifi thermostat
- 10 year parts limited warranty
- 3 year labor limited warranty

(with maintenance agreement)

 1 year FREE maintenance

SAVE UP TO \$1,150

BETTER

### **XR17**

Energy efficient comfort

- 2 speed AC
- Wifi thermostat
- Whole air cleaner
- 10 year parts limited warranty
- 3 year labor limited warranty

(with maintenance agreement)

1 year FREE maintenance

SAVE UP TO \$1,450

BEST

**XV20** 

True comfort variable speed

- Wifi thermostat
- Whole air cleaner
- 10 year parts limited warranty
- 3 year labor limited warranty

(with maintenance agreement)

 1 year FREE maintenance

SAVE UP TO \$1,750

\$69 HVAC

\$50 OFF

Commercial and Residential

512.339.7700

Info@ArrowServiceCenter.com www.ArrowSvcCenter.com



## TARRYTOWN REAL ESTATE market report update

March 2020

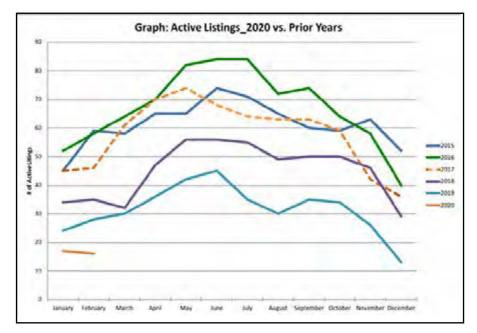
by Trey McWhorter

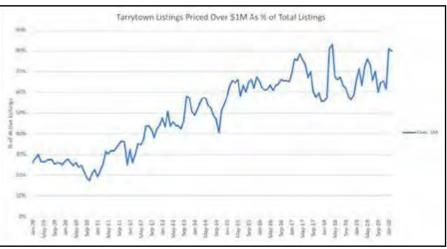
Ordinarily I would provide some year-to-date metrics compared to previous years. There wouldn't be much use in trying at this point (when this article was due in mid-February) because there were only 3 transactions in MLS as of February 17th. However there are 15 homes pending in MLS, so it appears that 2020 was off to a slow start but will make up some ground and probably be a typical first quarter.

As usual, one of the most notable aspects of the Tarrytown market right now is the limited inventory in MLS. As the graph nearby shows, active listings are again setting new records for all-time lows, with well under 20 active listings.

One other interesting statistic is the growing proportion of active listings priced over \$1M. The record was in April 2018 at 83% of active listings, but January and February of this year have both exceeded 80%.

If you are thinking about selling your home, this is a good time to consider it. With many active buyers and limited inventory, your home could fetch a premium and sell quickly. If you want to make sense of what's going on in the market, get a better understanding of what your own home is worth, or would like to put together a plan to sell your home, please contact me and I'd be happy to help you. You can also find additional analysis and updates to this article on treymcwhorter.com.





Note: All data comes from the Austin Board of Realtors' MLS report, reflecting activity through February 15, 2020.



Copyright © 2020 Peel, Inc. Tarrytown - March 2020 7



TRY

### thinking about SELLING?

Tarrytown active listings are low, but demand is strong. Days on market still hover around 30 days (2019 average), indicating a strong seller's market. Let me help you get the most for your home.





CHRISTIE'S

PEEL, INC.

Round Rock, TX 78681

1405 Brandi Ln

LUXURY PORTFOLIO INTERNATIONAL

Read my market update inside.

Trey McWhorter
REALTOR®

512.808.7129 cell 512.480.0848 x116 ofc

trey.mcwhorter@moreland.com www.moreland.com

